

IUB Spring 2018 Online Course Questionnaire Individual Report for SPEA V348 (LEC) 10804 MANAGEMENT SCIENCE (Ruodan Zhang)

IUB Spring 2018 Course Questionnaire

Project Audience 50 Responses Received 8 Response Ratio 16.0%

Creation Date Mon, May 14, 2018



University Questions

How clearly were course learning goals and objectives communicated to you?



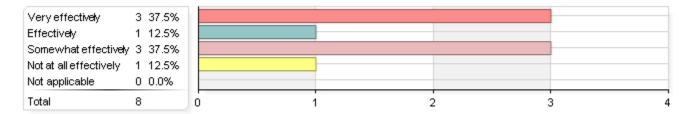
		Course		D	epartment. (\$	SPEA)		Institutio	n
Question	Mean	Response Count	Standard Deviation	Mean	Response Count	Standard Deviation	Mean	Response Count	Standard Deviation
How clearly were course learning goals and objectives communicated to you?	3.0	8	0.9	3.4	5372	0.8	3.4	85220	0.8

How effectively was class time used to help you learn?

Very effectively	3 42.	9%
Effectively	1 142	3%
Somewhat effectively	2 28.	6%
Not at all effectively	1 142	3%
Not applicable	0.0	%
Total	7	(

		Course			epartment. (S	SPEA)	Institution		
Question	Mean	Response Count	Standard Deviation	Mean	Response Count	Standard Deviation	Mean	Response Count	Standard Deviation
How effectively was class time used to help you learn?	2.9	7	1.2	3.2	5356	0.9	3.2	84992	0.9

How effectively did out-of-class work (assignments, readings, practice, etc.) help you learn?



		Course		D	epartment. (\$	SPEA)		Institutio	n
Question	Mean	Response Count	Standard Deviation	Mean	Response Count	Standard Deviation	Mean	Response Count	Standard Deviation
How effectively did out- of-class work (assignments, readings, practice, etc.) help you learn?	2.8	8	1.2	3.1	5353	0.9	3.1	84880	0.9

How available was the instructor to provide help when needed (in person, by email, office hours, etc.)?

Available Somewhat available Not at all available								
Total	7	0	1	2	2 :	3 4	4 :	5

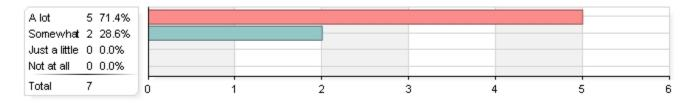
		Course		D	epartment. (SPEA)		Institutio	n
Question	Mean	Response Count	Standard Deviation	Mean	Response Count	Standard Deviation	Mean	Response Count	Standard Deviation
How available was the instructor to provide help when needed (in person, by email, office hours, etc.)?	3.7	7	0.5	3.5	5422	0.7	3.5	93482	0.7

How likely would you be to recommend this course with this instructor?

Very likely	3 42.9%						
Likely	4 57.1%						
Somewhat likely	0 0.0%						
Not at all likely	0 0.0%						
Total	7	0	1	2	3	4	

		Course		D	epartment. (SPEA)		Institutio	n
Question	Mean	Response Count	Standard Deviation	Mean	Response Count	Standard Deviation	Mean	Response Count	Standard Deviation
How likely would you be to recommend this course with this instructor?	3.4	7	0.5	3.3	5431	0.9	3.3	93775	0.9

How much did the instructor motivate you to do your best work?



Question How much did the	Course			D	epartment. (SPEA)		Institution		
Question	Mean	Response Count	Standard Deviation	Mean	Response Count	Standard Deviation	Mean	Response Count	Standard Deviation	
How much did the instructor motivate you to do your best work?	3.7	7	0.5	3.5	5397	0.7	3.5	93169	0.8	

How much did the instructor emphasize student learning and development?

A lot	5 71.4%							
Somewhat	1 14.3%							
Just a little	1 14.3%							
Not at all	0 0.0%							
Total	7	0	1	2	3	4	5	

		Course		D	epartment. (S	SPEA)		Institutio	n
Question	Mean	Response Count	Standard Deviation	Mean	Response Count	Standard Deviation	Mean	Response Count	Standard Deviation
How much did the instructor emphasize student learning and development?	3.6	7	0.8	3.6	5335	0.7	3.6	92160	0.7

Compared to other courses you've taken, how much time did this course require?

Much more time	3 37.5%	6					
More time	4 50.0%	6					
About as much tim	e 1 12.5%	6					
Less time	0 0.0%						
Much less time	0 0.0%						
Total	8	Ó	1	2	3	4	

		Course			Department. (SPEA)			Institution		
Question	Mean	Response Count	Standard Deviation	Mean	Response Count	Standard Deviation	Mean	Response Count	Standard Deviation	
Compared to other courses you've taken, how much time did this course require?	4.3	8	0.7	3.3	5327	1.0	3.3	84599	1.0	

In a typical week, about how much time did you devote to this course? (Do not count scheduled class time, labs, etc.)

Lessthan 1 hour	0 0.0%					
1-2 hours	2 28.6%					
3-4 hours	1 14.3%					
5-6 hours	4 57.1%					
7-8 hours	0 0.0%					
9-10 hours	0 0.0%					
11-15 hours	0 0.0%					
More than 15 hours	0 0.0%					
Total	7	0	1	2	3	4

		Course			Department. (SPEA)			Institution		
Question	Mean	Response Count	Standard Deviation	Mean	Response Count	Standard Deviation	Mean	Response Count	Standard Deviation	
In a typical week, about how much time did you devote to this course? (Do not count scheduled class time, labs, etc.)	3.3	7	1.0	2.9	5358	1.3	3.0	85006	1.4	


SPEA Departmental Questions

Graded activities reflected the subject matter and goals of the class.



	Course				Department (SPEA)		
Question	Mean	Response Count	Standard Deviation	Mean	Response Count	Standard Deviation	
Graded activities reflected the subject matter and goals of the class.	3.8	6	0.8	4.3	5340	0.9	

The course concepts were challenging.



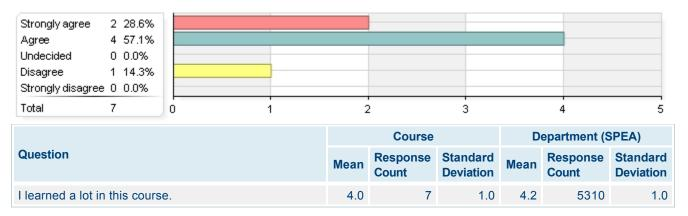
		Course	Department (SPEA)			
Question	Mean	Response Count	Standard Deviation	Mean	Response Count	Standard Deviation
The course concepts were challenging.	4.4	7	0.5	3.9	5328	1.0

The course fulfilled the objectives described in the syllabus.

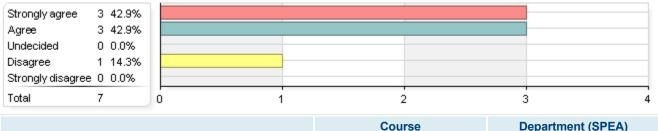
Question				Moan	Course Response	D	epartment (S Response	
Total	7	ó	1		2	3		4
Strongly disagre	e O 0.0%							
Disagree	1 14.3%							
Undecided	1 14.3%							
Agree	3 42.9%							
Strongly agree	2 28.6%							

Question		Course		Department (SPEA)		
		Response Count	Standard Deviation	Mean	Response Count	Standard Deviation
The course fulfilled the objectives described in the syllabus.	3.9	7	1.1	4.4	5320	0.8

I learned a lot in this course.



My instructor created an environment in which students felt comfortable asking questions and participating in class.



	Course				Department (SPEA)		
Question	Mean	Response Count	Standard Deviation	Mean	Response Count	Standard Deviation	
My instructor created an environment in which students felt comfortable asking questions and participating in class.	4.1	7	1.1	4.4	5378	0.9	

Overall, I would rate the quality of instruction in this course as outstanding.

Strongly agree	4 57.1%						
Agree	3 42.9%						
Undecided	0 0.0%						
Disagree	0 0.0%						
Strongly disagree	0 0.0%						
Total	7	Ó	1	2	3	4	

	Course				Department (SPEA)		
Question	Mean	Response Count	Standard Deviation	Mean	Response Count	Standard Deviation	
Overall, I would rate the quality of instruction in this course as outstanding.	4.6	7	0.5	4.2	5400	1.1	

SPEA Open Ended Questions

What did you like most about this course and instructor?

Comments

The most I like about her is she always replied email as soon as possible so that all my confusion could be solved in a short time.

She was very willing to help.

the teacher was always willing to help students

The actual class time helped all of the students with their homework. Really liked how the class was structured / graded on assignments.

What did you like least about this course and instructor?

Comments

No least parts. I like her!

Way too much going on in one semester.

it was very difficult to keep up in class

The heavy weight of the final.

The instructor sometimes went a little fast during demonstrations in order to cover all the material in one class period when it could have been more spread out.

Do you have additional comments and/or suggestions to offer the instructor for the next time s/he teaches this course?

Comments

Professor Zhang is awesome so no more additional comments.

Please slow down. This course has way too much packed into one semester. Students can't digest information because we are packing 3 lectures into one. SPEA should separate this course into 2... Management 1 and Management 2..

make the class more interactive

More in class discussion.